

by NSHAMA®

JENNA II APARTMENTS

TOWN SQUARE PARK



CONTENTS



TOWN SQUARE DUBAI

04.....The Master Plan **06**.....About Town Square Dubai



08.....About JENNA II10.....Interior & Exterior12.....Lifestyle & Facilities



The Master Plan

Town Square Dubai







Size Equals to 11 Football Pitches



10 km Nature 28,000 m2 Trail Network of Green Area Cycling Paths



3.4 km2



Reel Cinema



Central Park of over 50,000



154,000 m2 of Parks



Vida Hotel



Over 600 Retail Outlets Basketball Courts



& Skate Parks

8000 m2



6 km Jogging Trails








Interior

A Jenna II apartment successfully captures contemporary design and blends it with modern day comforts that new-age homebuyers are familiar with.

Exterior

Every element, from design to color, has been carefully thought of and chosen to appeal to modern sensibilities.





Lifestyle

Town Square Park is an urban green space with vast open landscapes that offers plenty of options for activities.

The 37,000 sqm park is bordered by open-air cafés, hundreds of retail outlets, Reel Cinemas, invigorating jogging trails and a whole lot more amenities for its residents to enjoy.

Facilities

Live in a home where a variety of wellness, entertainment and leisure options are just a step away.

Located at the heart of the development, Jenna II at Town Square Park has a convenient shopping podium in the building, a gorgeous swimming pool in the courtyard and all amenities one would expect from a world-class residential address.











Unit Type 1A

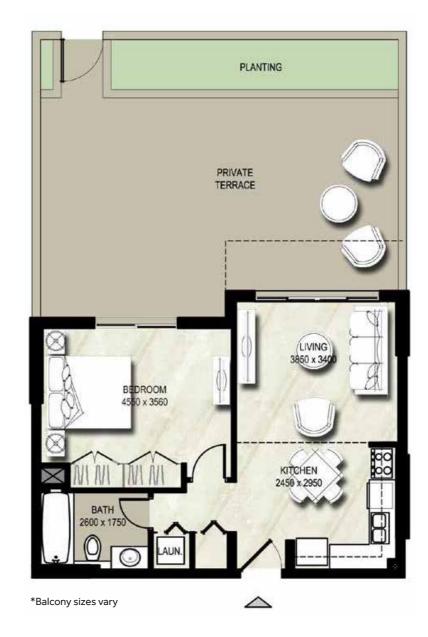
AREA	MIN	MAX
SUITE	49.44 Sq.m / 532.17 Sq.ft	52.00 Sq.m / 559.72 Sq.ft
BALCONY	4.65 Sq.m / 50.05 Sq.ft	72.89 Sq.m / 784.58 Sq.ft
TOTAL BUILT-UP AREA	54.91 Sq.m / 591.05 Sq.ft	123.17 Sq.m / 1325.79 Sq.ft



1BHK

Unit Type 1C

AREA	MIN	MAX
SUITE	53.20 Sq.m / 572.64 Sq.ft	54.80 Sq.m / 589.86 Sq.ft
BALCONY	4.69 Sq.m / 50.48 Sq.ft	58.55 Sq.m / 630.23 Sq.ft
TOTAL BUILT-UP AREA	59.49 Sq.m / 640.35 Sq.ft	113.35 Sq.m / 1220.09 Sq.ft



1. All room dimensions are in metric and measured to structural elements and exclude wall finishes and construction tolerances. 2. All dimensions have been provided by our consultant architects. 3. All materials, dimensions, drawings features and amenities are approximate at the time of printing. 4. Actual area may vary from stated area. Drawings not to scale E&EO. The developer reserves the right tomake revisions to the floor plans and any features, materials, dimensions, drawings and amenities mentioned in this brochure without notice.









Unit Type 1D

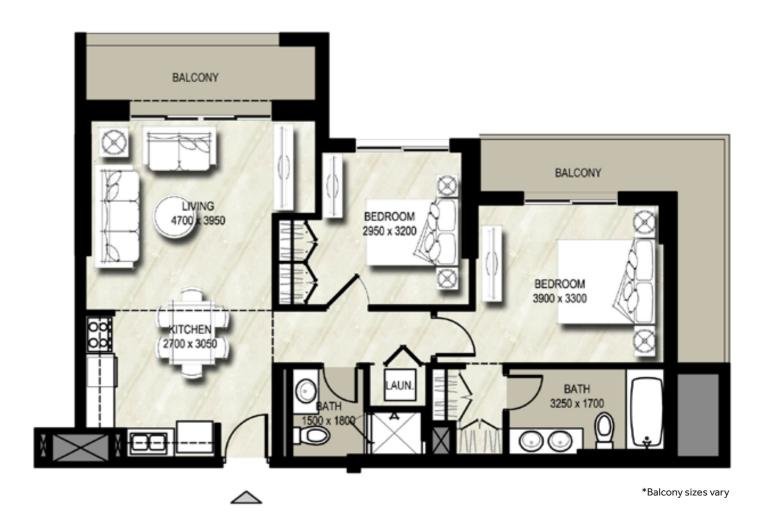
AREA	MIN	MAX
SUITE	49.39 Sq.m / 531.63 Sq.ft	49.49 Sq.m / 532.71 Sq.ft
BALCONY	4.81 Sq.m / 51.77 Sq.ft	5.17 Sq.m / 55.65 Sq.ft
TOTAL BUILT-UP AREA	54.26 Sq.m / 584.05 Sq.ft	54.66 Sq.m / 588.36 Sq.ft



2BHK

Unit Type 2A

AREA	MIN	MAX
SUITE	73.94 Sq.m / 795.88 Sq.ft	81.92 Sq.m / 881.78 Sq.ft
BALCONY	6.23 Sq.m / 67.06 Sq.ft	121.81 Sq.m / 1311.15 Sq.ft
TOTAL BUILT-UP AREA	84.38 Sq.m / 908.26 Sq.ft	198.92 Sq.m / 2141.16 Sq.ft



Disclaime









Unit Type 2C

AREA	MIN	MAX
SUITE	78.67 Sq.m / 846.80 Sq.ft	81.90 Sq.m / 881.56 Sq.ft
BALCONY	7.27 Sq.m / 78.25 Sq.ft	74.85 Sq.m / 805.68 Sq.ft
TOTAL BUILT-UP AREA	86.00 Sq.m / 925.70 Sq.ft	153.55 Sq.m / 1652.80 Sq.ft



2BHK

Unit Type 2E

AREA	MIN	MAX
SUITE	74.03 Sq.m / 796.85 Sq.ft	76.83 Sq.m / 826.99 Sq.ft
BALCONY	6.96 Sq.m / 74.92 Sq.ft	97.26 Sq.m / 1046.90 Sq.ft
TOTAL BUILT-UP AREA	81.22 Sq.m / 874.24 Sq.ft	174.09 Sq.m / 1873.89 Sq.ft



*Balcony sizes vary

Disclaimer

1. All room dimensions are in metric and measured to structural elements and exclude wall finishes and construction tolerances. 2. All dimensions have been provided by our consultant architects. 3. All materials, dimensions, drawings features and amenities are approximate at the time of printing. 4. Actual area may vary from stated area. Drawings not to scale E&EO. The developer reserves the right tomake revisions to the floor plans and any features, materials, dimensions, drawings and amenities mentioned in this brochure without notice.

Disclaime

1. All room dimensions are in metric and measured to structural elements and exclude wall finishes and construction tolerances. 2. All dimensions have been provided by our consultant architects.

3. All materials, dimensions, drawings features and amenities are approximate at the time of printing. 4. Actual area may vary from stated area. Drawings not to scale E&EO. The developer reserves the right tomake revisions to the floor plans and any features, materials, dimensions, drawings and amenities mentioned in this brochure without notice.









Unit Type 3A

AREA	MIN	MAX
SUITE	111.63 Sq.m / 1201.58 Sq.ft	113.00 Sq.m / 1216.32 Sq.ft
BALCONY	6.74 Sq.m / 72.55 Sq.ft	234.56 Sq.m / 2524.78 Sq.ft
TOTAL BUILT-UP AREA	118.81 Sq.m / 1278.86 Sq.ft	346.79 Sq.m / 3732.82 Sq.ft



5BHK

Unit Type 5A

AREA	MIN	MAX
SUITE	225.83 Sq.m / 2430.81 Sq.ft	225.83 Sq.m / 2430.81 Sq.ft
BALCONY	30.81 Sq.m / 331.64 Sq.ft	30.81 Sq.m / 331.64 Sq.ft
TOTAL BUILT-UP AREA	256.64 Sq.m / 2762.45 Sq.ft	256.64 Sq.m / 2762.45 Sq.ft



*Balcony sizes vary

Disclaime



JENNA II APARTMENTS

TOWN SQUARE PARK



by NSHAMA



TownSquareDXB