


by NSHAMA

HAYAT BOULEVARD

APARTMENTS





CONTENTS

| TOWN SQUARE DUB | Α |
|-------------------------|----|
| The Master Plan | 04 |
| About Town Square Dubai | 06 |

HAYAT BOULEVARD APARTMENTS

| HAYAT Boulevard | C |) { |
|------------------------|---|-----|
| Interior & Exterior | 1 | (|
| Lifestyle & Facilities | 1 | 2 |

The Master Plan

Town Square Dubai



Town Square Facts



Size Equals to 11 Football Pitches



10 km Nature 28,000 m2 Trail Network



3.4 km2 of Green Area Cycling Paths



Reel Cinema



Central Park of over 50,000



154,000 m2 of Parks



Vida Hotel



Over 600



8000 m2 Retail Outlets Basketball Courts & Skate Parks



6 km Jogging Trails





Hayat Boulevard

Live amidst an enchanting, leafy boulevard that inspires and enriches. Your home comes with an open courtyard that includes a gorgeous pool, sun deck, a play area and active links to Town Square.



Exterior

Every design has been planned to perfection.

From individual units to the complex as a whole, is crafted for the modern homebuyer.

Interior

Contemporary design meets modern day functionality.

Soothing glazed porcelain floors, in-built wardrobes, en-suite bathroom, open-plan or closed kitchen, and roomy living areas are complemented with natural light.







There's a convenient podium brimming with shopping, dining and entertainment options in the building. With an exciting array of experiences, Hayat Boulevard is ideal for families to live and thrive.

Facilities

Overlooking the lush Boulevard Park, Hayat Boulevard offers an exquisite open courtyard dedicated for residents alone. It boasts of a gorgeous swimming pool, a relaxing sun deck and fun children's play area.















STUDIO

Unit Type ST-C

| AREA | MIN | MAX |
|---------------------|---------------------------|---------------------------|
| SUITE | 29.71 Sq.m / 319.80 Sq.ft | 31.09 Sq.m / 334.65 Sq.ft |
| BALCONY | 0.00 | 0.00 |
| TOTAL BUILT-UP AREA | 29.71 Sq.m/319.80 Sq.ft | 31.09 Sq.m / 334.65 Sq.ft |

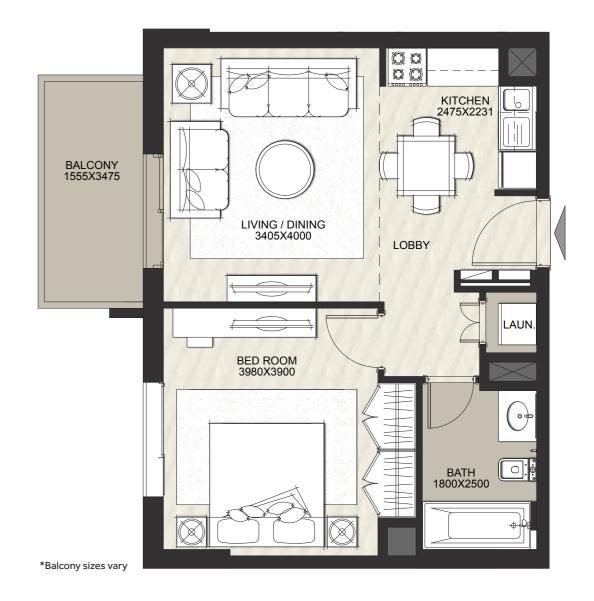


*Balcony sizes vary

ONE BEDROOM

Unit Type 1A

| AREA | MIN | MAX |
|---------------------|---------------------------|---------------------------|
| SUITE | 48.67 Sq.m/523.88 Sq.ft | 55.13 Sq.m / 593.41 Sq.ft |
| BALCONY | 0.00 | 30.65 Sq.m / 329.91 Sq.ft |
| TOTAL BUILT-UP AREA | 50.64 Sq.m / 545.08 Sq.ft | 79.39 Sq.m / 854.55 Sq.ft |



Disclaimer









ONE BEDROOM

Unit Type 1E

| AREA | MIN | MAX |
|---------------------|---------------------------|---------------------------|
| SUITE | 51.04 Sq.m / 549.39 Sq.ft | 51.31 Sq.m / 552.30 Sq.ft |
| BALCONY | 4.94 Sq.m / 53.17 Sq.ft | 4.96 Sq.m/53.39 Sq.ft |
| TOTAL BUILT-UP AREA | 55.98 Sq.m / 602.56 Sq.ft | 56.27 Sq.m / 605.69 Sq.ft |



ONE BEDROOM

Unit Type 1H

| AREA | MIN | MAX |
|---------------------|---------------------------|---------------------------|
| SUITE | 60.51 Sq.m / 651.32 Sq.ft | 62.93 Sq.m / 677.37 Sq.ft |
| BALCONY | 0.00 | 6.83 Sq.m /73.52 Sq.ft |
| TOTAL BUILT-UP AREA | 62.28 Sq.m / 670.38 Sq.ft | 69.73 Sq.m / 750.57 Sq.ft |











TWO BEDROOM

Unit Type 2A

| AREA | MIN | MAX |
|---------------------|---------------------------|-----------------------------|
| SUITE | 79.76 Sq.m / 858.53 Sq.ft | 80.52 Sq.m /866.71 Sq.ft |
| BALCONY | 6.49 Sq.m /69.86 Sq.ft | 57.11 Sq.m / 614.73 Sq.ft |
| TOTAL BUILT-UP AREA | 86.85 Sq.m /934.85 Sq.ft | 137.26 Sq.m / 1477.45 Sq.ft |



TWO BEDROOM

Unit Type 2B

| AREA | MIN | MAX |
|---------------------|---------------------------|-----------------------------|
| SUITE | 76.10 Sq.m / 819.13 Sq.ft | 83.59 Sq.m / 899.76 Sq.ft |
| BALCONY | 4.12 Sq.m / 44.35 Sq.ft | 67.44 Sq.m / 725.92 Sq.ft |
| TOTAL BUILT-UP AREA | 81.68 Sq.m / 879.20 Sq.ft | 147.64 Sq.m / 1589.18 Sq.ft |



*Balcony sizes vary





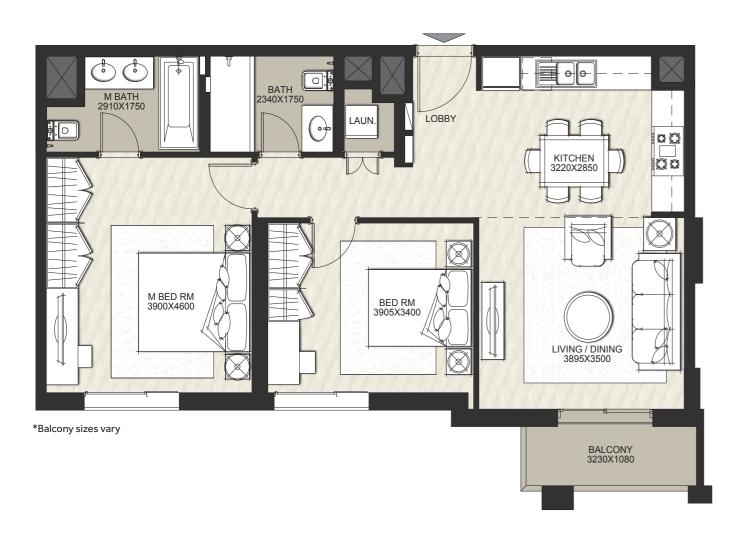




TWO BEDROOM

Unit Type 2D

| AREA | MIN | MAX |
|---------------------|---------------------------|----------------------------|
| SUITE | 76.92 Sq.m / 827.96 Sq.ft | 77.61 Sq.m / 835.39 Sq.ft |
| BALCONY | 4.65 Sq.m / 50.05 Sq.ft | 16.49 Sq.m / 177.50 Sq.ft |
| TOTAL BUILT-UP AREA | 81.62 Sq.m / 878.55 Sq.ft | 93.87 Sq.m / 1010.41 Sq.ft |



THREE BEDROOM

Unit Type 3B

| AREA | MIN | MAX |
|---------------------|-----------------------------|-----------------------------|
| SUITE | 116.80 sq.m /1257.22 sq.ft | 119.06 Sq.m / 1281.55 Sq.ft |
| BALCONY | 7.67 Sq.m / 82.56 Sq.ft | 106.69 sq.m / 1148.40 sq.ft |
| TOTAL BUILT-UP AREA | 126.62 Sq.m / 1362.93 Sq.ft | 223.86 Sq.m / 2409.61 Sq.ft |



*Balcony sizes vary

1. All room dimensions are in metric and measured to structural elements and exclude wall finishes and construction tolerances. 2. All dimensions have been provided by our consultant architects. 3. All materials, dimensions, drawings features and amenities are approximate at the time of printing. 4. Actual area may vary from stated area. Drawings not to scale E&EO. The developer reserves the right tomake revisions to the floor plans and any features, materials, dimensions, drawings and amenities mentioned in this brochure without notice.

1. All room dimensions are in metric and measured to structural elements and exclude wall finishes and construction tolerances. 2. All dimensions have been provided by our consultant architects. 3. All materials, dimensions, drawings features and amenities are approximate at the time of printing, 4. Actual area may vary from stated area. Drawings not to scale E&EO. The developer reserves the right tomake revisions to the floor plans and any features, materials, dimensions, drawings and amenities mentioned in this brochure without notice.





THREE BEDROOM

Unit Type 3E

| AREA | MIN | MAX |
|---------------------|-----------------------------|-----------------------------|
| SUITE | 114.18 Sq.m / 1229.02 Sq.ft | 115.19 Sq.m / 1239.89 Sq.ft |
| BALCONY | 26.11 Sq.m / 281.05 Sq.ft | 26.49 Sq.m/285.14 Sq.ft |
| TOTAL BUILT-UP AREA | 140.29 Sq.m / 1510.07 Sq.ft | 141.36 Sq.m / 1521.59 Sq.ft |



*Balcony sizes vary

Disclaime

1. All room dimensions are in metric and measured to structural elements and exclude wall finishes and construction tolerances. 2. All dimensions have been provided by our consultant architects. 3. All materials, dimensions, drawings features and amenities are approximate at the time of printing. 4. Actual area may vary from stated area. Drawings not to scale E&EO. The developer reserves the right tomake revisions to the floor plans and any features, materials, dimensions, drawings and amenities mentioned in this brochure without notice.





by NSHAMA

